

WAFERGARD® III NF-750 IN-LINE GAS FILTERS

Installation and use manual



WAFERGARD® III NF-750 IN-LINE GAS FILTERS INSTALLATION AND USE MANUAL

Table of Contents

Introduction
Features and Benefits 2
Applications 2
Specifications
Installation
Step 1: Unpack the Filter 3
Step 2: Install the Filter 3
Step 3: Prepare the Filter for Use
Filter Replacement 3
Performance Data 4
Dimensions 4
Ordering Information 4
Warranty Information 5

WAFERGARD® III NF-750 IN-LINE GAS FILTERS INSTALLATION AND USE MANUAL

Introduction

Wafergard[®] III NF-750 nickel filters are the cleanest, most efficient all-metal filters available. The patented nickel filter membrane (U.S. Patent No. Re 36,249) offers superior corrosion resistance and excellent compatibility with inert and reactive gases.*

The innovative housing design eliminates outgassing and reduces drydown time. The Wafergard[®] III NF-750 gas filter provides the strength of Entegris' metal membrane with the pressure drop and compact size of Teflon[®] fluoropolymer filters.

 \ast Not recommended for use with CO, O_3 and low-level hydride dopant gases.

Features and Benefits

- Cleanest, most efficient all-metal filter available
- Superior particulate filtration for ultrapure applications

Applications

- Ultrapure gas lines
- High-temperature applications
- · Valve-manifold boxes
- New fab construction
- Upgrade of existing Teflon[®] fluoropolymer filters
- Spin rinse dryers
- Inert and reactive gases
- Bulk gas
- Vapor phase gas

Materials:	Filter element	Patented, sintered nickel membrane filter			
	Housing	Patent pending design; electropolished VAR 316L stainless steel housing			
Downstream cleanliness:	Particles ^{1, 2}	<0.03 particles/liter (<1 particle/ft³) $>0.01~\mu m$ @ 300 SLPM			
	Volatiles ³	Volatile outgassing of H_2O , O_2 and THC is below detectable limits (by RGA and FID at room temperature)			
Removal rating:	≥0.003 µm				
Surface finish interior:	≤5 µin Ra				
Total flow area:	140.0 cm ²				
Helium leak rating:	Qualified	2 × 10 ⁻¹⁰ atm-cc/sec			
	Tested	1 × 10-9 atm-cc/sec			
Operating conditions:	Maximum inlet pressure	52 bar (750 PSIG) @ 100°C			
	Maximum forward/reverse differential pressure	7 bar (100 PSID)			
	Maximum operating temperature	Inert gases	400°C @ 27.5 bar (400 PSIG)		
		Corrosive and reactive gases	50°C @ 52 bar (750 PSIG)		
Warranty:	5 year				
Particle retention:	Greater than 99.9999999% (9 LRV) removal of all particles at 300 SLPM; greater than 99.9999% (6 LRV) removal of all particles at 750 SLPM (referenced at the most penetrating particle size)				
Flow rating:	See performance data				

¹ Particle cleanliness qualified following SEMASPEC Test Method for Particle Shedding (#93021511A-STD).

 2 Verified at 100 SLPM for 1/4" gasket seal fitting (compatible with VCR $\ensuremath{^{\circ}}$ fitting).

³ Volatile cleanliness qualified following SEMASPEC Test Methods for: THC Contribution (#90120396B-STD), Moisture Contribution (#90120397B-STD), Oxygen Contribution (#90120398B-STD).

Specifications

WAFERGARD® III NF-750 IN-LINE GAS FILTERS INSTALLATION AND USE MANUAL

Installation and Use

Step 1: Unpack the Filter

The filter is double-bagged for cleanroom service and should remain packaged until installation.

NOTE: Do not remove the filter from the protective bag unless you are in a clean environment.

- 1. Remove the filter from the box and carry it into the gray area.
- 2. Remove the outer protective bag and discard.
- 3. Carry the filter (sealed in the inner bag), into the clean area.

Step 2: Install the Filter

- 1. Prepare the connection fitting in place on the gas line. Any other fitting components, such as stainless steel gaskets, should be blown clean with a filtered gas before use.
- 2. Maintain a flow of at least 1 SLPM (0.05 SCFM) of inert gas during installation to minimize tubing and filter contamination from environmental moisture and particles. The recommended purge gas is electronic-grade nitrogen.
- 3. Open the inner bag and remove the filter. Remove the fitting protection caps and seat the filter on the mating connections.
- 4. Tighten the nuts by hand, then ½ turn past handtight by wrench for VCR®-compatible fittings. **DO NOT overtighten**.

NOTE: Refer to specific technical guides furnished by fitting manufacturers for additional specifications.

Step 3: Prepare the Filter for Use

- 1. Verify integrity of the seal by appropriate helium leak-testing procedures.
- 2. Turn the gas flow **ON**, then **OFF**, 10 times to remove any particles generated during installation. (The flow rate used should at least equal the process flow specifications.)
- 3. Installation is complete. Initiate startup procedures for process gases.

Filter Replacement

1. Turn off the process gas.

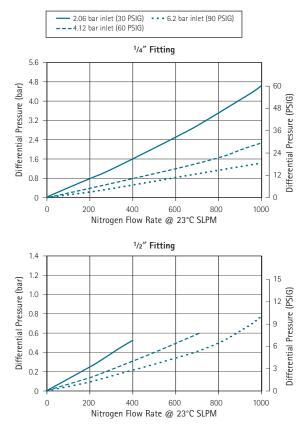


CAUTION! Purge the system with inert gas for a minimum of 4 hours at full gas flow when using toxic, corrosive or pyrophoric gases.

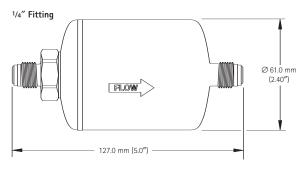
- 2. Remove the existing filter from the gas line and seal with fitting caps.
- 3. Install a replacement filter as outlined above.

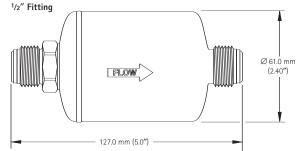
CAUTION! Dispose of the used filter in compliance with local regulations.

Performance Data



Dimensions





Ordering Information

Part Number	Overall Length	Fitting Options
WG3N S7 RR2	127 mm (5.00″)	$^{1}\!/\!4''$ Gasket seal (compatible with VCR® fitting) male inlet/outlet
WG3N S7 RR4	127 mm (5.00″)	$^{1/2}^{\prime\prime}$ Gasket seal (compatible with VCR® fitting) male inlet/outlet

Entegris Standard Warranties

GENERAL LIMITED WARRANTY FOR NON-CUSTOM ENTEGRIS PRODUCTS

Subject to the limitations and disclaimers set forth below, Entegris, Inc. ("Entegris") warrants that for the Applicable Warranty Period (as defined in the section entitled "Applicable Warranty Period" below) following the date of shipment, the products manufactured by it shall be free of defects in materials and workmanship when installed, used, serviced and operated in accordance with the applicable product documentation. The Applicable Warranty Period does not apply to any lifetime performance. In the event that a product failure is caused by a defect in materials or workmanship within the Applicable Warranty Period, Entegris agrees to repair or replace, at its option and at no charge to the purchaser, any product or part thereof that proves to have such a defect, provided that prompt written notice of any such defect is given to Entegris' agreement to repair or replace any product found to be defective in materials or workmanship is the exclusive remedy provided herein; this remedy shall not be deemed to have failed of its essential purpose so long as Entegris is willing and able to repair or replace any such defective Entegris product or part or to refund the purchase price paid.

Limitations

The warranty set forth above is LIMITED and does not cover: (A) products with the identification label or serial number altered or removed; (B) products which have been repaired, or tampered with or serviced by any person other than an authorized Entegris service representative; (C) products which have been subjected to misuse, neglect or abuse (including, without limitation, exposure to overpressure, use with excessive voltage or inappropriate power source or exposure to hostile operating conditions unless the product has been expressly specified by Entegris for use therein). In the case of Entegris products which are systems that include components manufactured by companies other than Entegris or its affiliates, the foregoing warranty shall apply only to those components and subassemblies manufactured by Entegris or its affiliates; the non-Entegris components and subassemblies included in such systems are covered by the warranty, if any, extended by the manufacturer thereof. Entegris hereby assigns any such warranty to the system purchaser.

Disclaimers

ENTEGRIS MAKES NO OTHER WARRANTY, EXPRESSED OR IMPLIED. THERE IS NO WARRANTY OF MERCHANTABILITY OR OF FITNESS FOR A PARTICULAR PURPOSE. THE APPLICABLE WARRANTY PERIOD IS NOT A LIFETIME PERFORMANCE WARRANTY. The warranty provided herein and the data, specifications and descriptions of Entegris products appearing in Entegris' published catalogs and product literature may not be altered except by express written agreement signed by an officer of Entegris. Representations, oral or written, which are inconsistent with this general limited warranty or any such publications are not authorized and if given, should not be relied upon. Notwithstanding the failure of any remedy provided herein, in no event shall Entegris be liable for consequential, incidental, special or any other indirect damages resulting from economic loss or property damage sustained by any customer from the use of Entegris products.

In the event of a breach of the foregoing warranty, Entegris' sole obligation shall be to repair or replace, at its option, any product or part thereof that proves defective in materials or workmanship within the warranty period, provided the customer notifies Entegris promptly of any such defect. The exclusive remedy provided herein shall not be deemed to have failed of its essential purpose so long as Entegris is willing and able to repair or replace any nonconforming Entegris product or part or to refund the purchase price paid.

Applicable Warranty Period

As used in this General Limited Warranty the term Applicable Warranty Period for the indicated product groups are as follows:

Entegris Products	Warranty Period	Entegris Product Codes	Entegris Products	Warranty Period	Entegris Product Codes
Polymeric membrane products Exceptions: Does not apply	1 year from date of shipment	H4, H5, M4, M6	Non-dispense electro- mechanical products	1 year from date of shipment	-
to membrane-based purifiers			Integrated shipping systems	30 days from date	
Metal membrane products	2 years from date of shipment	12	products	of shipment	
Exceptions: Nickel membrane gas filtration products	5 years or 100,000 cycles (whichever comes first) from date of shipment	12	Wafer handling, electronic packaging products and cleaning systems	90 days from date of shipment	-
Exceptions: Nickel membrane gas diffuser products	5 years or 100,000 cycles (whichever comes first) from date of shipment	15	Liquid fittings, containers and housings	1 year from date of shipment	-
Polymeric membrane-based purifiers / Other liquid purifiers / Gas purifiers / Chemical filters	1 year from date of shipment	l7, l8, F1, F2, F4	Exceptions: Sheetlined chemical container products and FluoroPure® PFA Liners (blistering, cracking or leakage only)	18 months from date of shipment	_
Dispense products and liquid	1 year from date of shipment	H6			
	18 months from date	H6	Exceptions: FluoroPure® o-rings and gasket materials	90 days from date of shipment	-
subsystems purchased by Original Equipment	of shipment		Software Products	1 year from date of shipment	-
Manufacturers (OEM)			Other Products	1 year from date of shipment	-

CUSTOM ORDER LIMITED WARRANTY FOR ENTEGRIS PRODUCTS

Entegris, Inc. warrants Custom Order products against defects in materials and workmanship for a period of thirty (30) days following receipt by the purchaser. Entegris' sole obligation shall be to repair or replace, at its option, any Custom Order product that proves to be defective in materials or workmanship within the warranty period.

Disclaimers

ENTEGRIS MAKES NO OTHER WARRANTY, EXPRESSED OR IMPLIED. THERE IS NO WARRANTY OF MERCHANTABILITY OR OF FITNESS FOR A PARTICULAR PURPOSE. THE APPLICABLE WARRANTY PERIOD IS NOT A LIFETIME PERFORMANCE WARRANTY. The warranty provided herein and the data, specifications and descriptions of Entegris products appearing in Entegris' published catalogs and product literature may not be altered except by express written agreement signed by an officer of Entegris. Representations, oral or written, which are inconsistent with this general limited warranty or any such publications are not authorized and if given, should not be relied upon. Notwithstanding the failure of any remedy provided herein, in no event shall Entegris be liable for consequential, incidental, special or any other indirect damages resulting from economic loss or property damage sustained by any customer from the use of Entegris products.

In the event of a breach of the foregoing warranty, Entegris' sole obligation shall be to repair or replace, at its option, any product or part thereof that proves defective in materials or workmanship within the warranty period, provided the customer notifies Entegris promptly of any such defect. The exclusive remedy provided herein shall not be deemed to have failed of its essential purpose so long as Entegris is willing and able to repair or replace any nonconforming Entegris product or part or to refund the purchase price paid.

For More Information

Please call your Regional Customer Service Center today to learn what Entegris can do for you. Visit *www.entegris.com* and select "Regional Customer Service Centers" for the center nearest you.

Terms and Conditions of Sale

All purchases are subject to Entegris' "Terms and Conditions of Sale." To view and print this information, visit Entegris' website at *www.entegris.com* and select the Legal Notices link from the footer found on the home page.

ENTEGRIS, INC.

Corporate Headquarters 3500 Lyman Boulevard Chaska, Minnesota 55318 USA Customer Service Tel. 952-556-4181 Toll Free 800-394-4083 Customer Service Fax 952-556-8022 *www.entegris.com*

 $\begin{array}{l} \label{eq:constraint} Entegris^{\circledast}, FluoroPure^{\circledast} \mbox{ and Wafergard}^{\circledast} \mbox{ are registered trademarks of Entegris, Inc.} \\ Teflon^{\varpi} \mbox{ is a registered trademark of E.I. du Pont de Nemours used under license.} \\ VCR^{\circledast} \mbox{ is a registered trademark of Swagelok Company.} \\ Reissued U.S. Patent No. 36,249 \\ \end{array}$

©2000-2007 Entegris, Inc. All rights reserved Printed in U.S.A. P74590 Rev. B 4502-5258ENT-1007

The materials integrity management company